Humane Euthanasia Procedures For Sick, Injured, and/or Debilitated Cattle



Point of Entry of projectile in cattle should be at the intersection of two imaginary lines, each drawn

from the outside corner of the eye to the base of the opposite horn. High in the center of the forehead, but

Not Between the Eyes!

NOT BETWEEN THE EYES!

Humane Euthanasia Procedures For Sick, Injured, and/or Debilitated Cattle



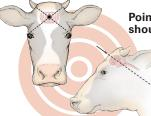
Point of Entry of projectile in cattle should be at the intersection of two imaginary lines, each drawn

from the outside corner of the eye to the base of the opposite horn. High in the center of the forehead, but

Not Between the Eyes!

NOT BETWEEN THE EYES!

Humane Euthanasia Procedures For Sick, Injured, and/or Debilitated Cattle



Point of Entry of projectile in cattle should be at the intersection of two

imaginary lines, each drawn from the outside corner of the eye to the base of the opposite horn. High in the center of the forehead, but

Not Between the Eyes!

NOT BETWEEN THE EYES!

Humane Euthanasia Procedures For Sick, Injured, and/or Debilitated Cattle

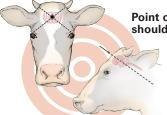


Point of Entry of projectile in cattle should be at the intersection of two imaginary lines, each drawn from the outside corner of the eye to the base of the opposite horn. High in the center of the forehead, but

Not Between the Eyes!

NOT BETWEEN THE EYES!

Humane Euthanasia Procedures For Sick, Injured, and/or Debilitated Cattle



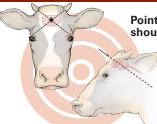
Point of Entry of projectile in cattle should be at the intersection of two

imaginary lines, each drawn from the outside corner of the eye to the base of the opposite horn. High in the center of the forehead, but

Not Between the Eyes!

NOT BETWEEN THE EYES!

Humane Euthanasia Procedures For Sick, Injured, and/or Debilitated Cattle



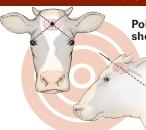
Point of Entry of projectile in cattle should be at the intersection of two

imaginary lines, each drawn from the outside corner of the eye to the base of the opposite horn. High in the center of the forehead, but

Not Between the Eyes!

NOT BETWEEN THE EYES!

Humane Euthanasia Procedures For Sick, Injured, and/or Debilitated Cattle



Point of Entry of projectile in cattle should be at the intersection of two

imaginary lines, each drawn from the outside corner of the eye to the base of the opposite horn. High in the center of the forehead, but

Not Between the Eyes!

NOT BETWEEN THE EYES!

Humane Euthanasia Procedures For Sick, Injured, and/or Debilitated Cattle



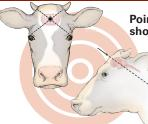
Point of Entry of projectile in cattle should be at the intersection of two

imaginary lines, each drawn from the outside corner of the eye to the base of the opposite horn. High in the center of the forehead, but

Not Between the Eves!

NOT BETWEEN THE EYES!

Humane Euthanasia Procedures For Sick, Injured, and/or Debilitated Cattle



Point of Entry of projectile in cattle should be at the intersection of two

imaginary lines, each drawn from the outside corner of the eye to the base of the opposite horn. High in the center of the forehead, but

Not Between the Eyes!

NOT BETWEEN THE EYES!

Humane Euthanasia Procedures For Sick, Injured, and/or Debilitated Cattle



Point of Entry of projectile in cattle should be at the intersection of two

imaginary lines, each drawn from the outside corner of the eye to the base of the opposite horn. High in the center of the forehead, but

Not Between the Eyes!

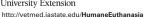
NOT BETWEEN THE EYES!

GUNSHOT Hold firearm perpendicular to the skull and within 2 to 3 feet (60 to 90 cm) of the intended target when possible. A .22 caliber hollow or soft point bullet is sufficient for young animals. However, larger adult animals require at least a .22 magnum or larger caliber firearm loaded with a solid point bullet. Shotguns loaded with slugs or No. 2, 4, or 6 birdshot can also be used. **The muzzle of the firearm should not be held or placed against the head.**

PENETRATING CAPTIVE BOLT Restrain animal so that the device can be held firmly against the skull over the intended site. As described for gunshot, the penetrating captive bolt should be positioned perpendicular to the skull. Always insure death with a second shot or exsanguination (bleeding out) if necessary.



IOWA STATE UNIVERSITY University Extension





8/10/2012

GUNSHOT Hold firearm perpendicular to the skull and within 2 to 3 feet (60 to 90 cm) of the intended target when possible. A .22 caliber hollow or soft point bullet is sufficient for young animals. However, larger adult animals require at least a .22 magnum or larger caliber firearm loaded with a solid point bullet. Shotguns loaded with slugs or No. 2, 4, or 6 birdshot can also be used. **The muzzle of the firearm should not be held or placed against the head.**

PENETRATING CAPTIVE BOLT Restrain animal so that the device can be held firmly against the skull over the intended site. As described for gunshot, the penetrating captive bolt should be positioned perpendicular to the skull. Always insure death with a second shot or exsanguination (bleeding out) if necessary.



IOWA STATE UNIVERSITY University Extension



http://vetmed.iastate.edu/HumaneEuthanasia

8/10/2012

GUNSHOT Hold firearm perpendicular to the skull and within 2 to 3 feet (60 to 90 cm) of the intended target when possible. A .22 caliber hollow or soft point bullet is sufficient for young animals. However, larger adult animals require at least a .22 magnum or larger caliber firearm loaded with a solid point bullet. Shotguns loaded with slugs or No. 2, 4, or 6 birdshot can also be used. **The muzzle of the firearm should not be held or placed against the head.**

PENETRATING CAPTIVE BOLT Restrain animal so that the device can be held firmly against the skull over the intended site. As described for gunshot, the penetrating captive bolt should be positioned perpendicular to the skull. Always insure death with a second shot or exsanguination (bleeding out) if necessary.



IOWA STATE UNIVERSITY University Extension http://vetmed.iastate.edu/HumaneEuthanasia



8/10/2012

GUNSHOT Hold firearm perpendicular to the skull and within 2 to 3 feet (60 to 90 cm) of the intended target when possible. A .22 caliber hollow or soft point bullet is sufficient for young animals. However, larger adult animals require at least a .22 magnum or larger caliber firearm loaded with a solid point bullet. Shotguns loaded with slugs or No. 2, 4, or 6 birdshot can also be used. **The muzzle of the firearm should not be held or placed against the head.**

PENETRATING CAPTIVE BOLT Restrain animal so that the device can be held firmly against the skull over the intended site. As described for gunshot, the penetrating captive bolt should be positioned perpendicular to the skull. Always insure death with a second shot or exsanguination (bleeding out) if necessary.



IOWA STATE UNIVERSITY University Extension

http://vetmed.iastate.edu/HumaneEuthanasia



8/10/2012

GUNSHOT Hold firearm perpendicular to the skull and within 2 to 3 feet (60 to 90 cm) of the intended target when possible. A .22 caliber hollow or soft point bullet is sufficient for young animals. However, larger adult animals require at least a .22 magnum or larger caliber firearm loaded with a solid point bullet. Shotguns loaded with slugs or No. 2, 4, or 6 birdshot can also be used. **The muzzle of the firearm should not be held or placed against the head.**

PENETRATING CAPTIVE BOLT Restrain animal so that the device can be held firmly against the skull over the intended site. As described for gunshot, the penetrating captive bolt should be positioned perpendicular to the skull. Always insure death with a second shot or exsanguination (bleeding out) if necessary.



IOWA STATE UNIVERSITY University Extension



http://vetmed.iastate.edu/HumaneEuthanasia



GUNSHOT Hold firearm perpendicular to the skull and within 2 to 3 feet (60 to 90 cm) of the intended target when possible. A .22 caliber hollow or soft point bullet is sufficient for young animals. However, larger adult animals require at least a .22 magnum or larger caliber firearm loaded with a solid point bullet. Shotguns loaded with slugs or No. 2, 4, or 6 birdshot can also be used. **The muzzle of the firearm should not be held or placed against the head.**

PENETRATING CAPTIVE BOLT Restrain animal so that the device can be held firmly against the skull over the intended site. As described for gunshot, the penetrating captive bolt should be positioned perpendicular to the skull. Always insure death with a second shot or exsanguination (bleeding out) if necessary.



IOWA STATE UNIVERSITY University Extension



http://vetmed.iastate.edu/HumaneEuthanasia

8/10/2012

GUNSHOT Hold firearm perpendicular to the skull and within 2 to 3 feet (60 to 90 cm) of the intended target when possible. A .22 caliber hollow or soft point bullet is sufficient for young animals. However, larger adult animals require at least a .22 magnum or larger caliber firearm loaded with a solid point bullet. Shotguns loaded with slugs or No. 2, 4, or 6 birdshot can also be used. **The muzzle of the firearm should not be held or placed against the head.**

PENETRATING CAPTIVE BOLT Restrain animal so that the device can be held firmly against the skull over the intended site. As described for gunshot, the penetrating captive bolt should be positioned perpendicular to the skull. Always insure death with a second shot or exsanguination (bleeding out) if necessary.



IOWA STATE UNIVERSITY University Extension



http://vetmed.iastate.edu/HumaneEuthanasia

8/10/2012

GUNSHOT Hold firearm perpendicular to the skull and within 2 to 3 feet (60 to 90 cm) of the intended target when possible. A .22 caliber hollow or soft point bullet is sufficient for young animals. However, larger adult animals require at least a .22 magnum or larger caliber firearm loaded with a solid point bullet. Shotguns loaded with slugs or No. 2, 4, or 6 birdshot can also be used. The muzzle of the firearm should not be held or placed against the head.

PENETRATING CAPTIVE BOLT Restrain animal so that the device can be held firmly against the skull over the intended site. As described for gunshot, the penetrating captive bolt should be positioned perpendicular to the skull. Always insure death with a second shot or exsanguination (bleeding out) if necessary.



IOWA STATE UNIVERSITY University Extension http://vetmed.iastate.edu/HumaneEuthanasia



8/10/2012

GUNSHOT Hold firearm perpendicular to the skull and within 2 to 3 feet (60 to 90 cm) of the intended target when possible. A .22 caliber hollow or soft point bullet is sufficient for young animals. However, larger adult animals require at least a .22 magnum or larger caliber firearm loaded with a solid point bullet. Shotguns loaded with slugs or No. 2, 4, or 6 birdshot can also be used. **The muzzle of the firearm should not be held or placed against the head.**

PENETRATING CAPTIVE BOLT Restrain animal so that the device can be held firmly against the skull over the intended site. As described for gunshot, the penetrating captive bolt should be positioned perpendicular to the skull. Always insure death with a second shot or exsanguination (bleeding out) if necessary.



IOWA STATE UNIVERSITY University Extension http://vetmed.iastate.edu/HumaneEuthanasia



8/10/2012

GUNSHOT Hold firearm perpendicular to the skull and within 2 to 3 feet (60 to 90 cm) of the intended target when possible. A .22 caliber hollow or soft point bullet is sufficient for young animals. However, larger adult animals require at least a .22 magnum or larger caliber firearm loaded with a solid point bullet. Shotguns loaded with slugs or No. 2, 4, or 6 birdshot can also be used. **The muzzle of the firearm should not be held or placed against the head.**

PENETRATING CAPTIVE BOLT Restrain animal so that the device can be held firmly against the skull over the intended site. As described for gunshot, the penetrating captive bolt should be positioned perpendicular to the skull. Always insure death with a second shot or exsanguination (bleeding out) if necessary.



IOWA STATE UNIVERSITY University Extension http://vetmed.iastate.edu/HumaneEuthanasia



8/10/2012